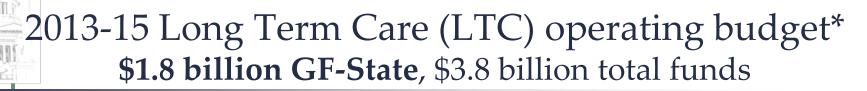


DSHS:Long Term Care

Presentation to the
Joint Legislative Executive Committee
on Planning for Aging & Disability Issues

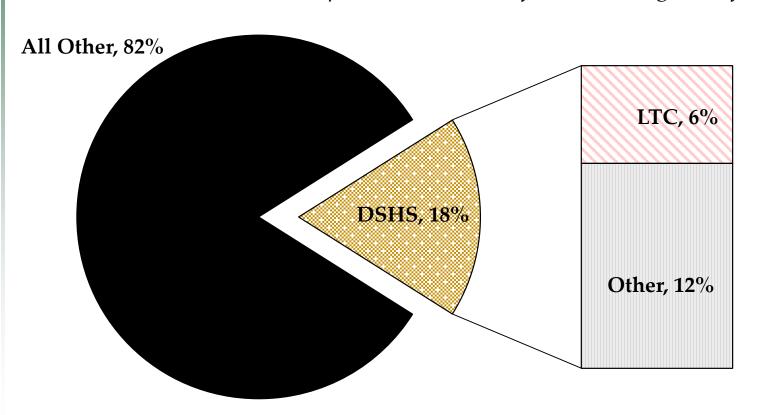
September 25, 2013

James Kettel, OPR Carma Matti-Jackson, SCS Ryan Black, OFM



Joint Legislative Executive Committee on Planning for Aging & Disability Issues

LTC represents about 6% of WA State's general fund



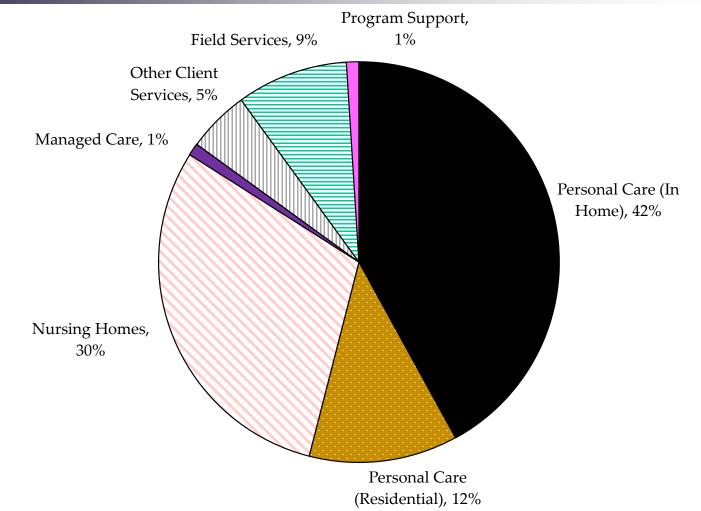
*2013-15 Biennium including the 2013-15 Biennial Budget



90% of the LTC budget* pays for client services...

...just over half the budget pays for personal care

Joint Legislative Executive Committee on Planning for Aging & Disability Issues




*2013-15 Biennium including the 2013-15 Biennial Budget



Just over \$2 billion in total funds are spent each year on DSHS and HCA services for the aging

Joint Legislative Executive Committee on Planning for Aging & Disability Issues



*Fiscal Year 2011; dollars in millions; total funds

⁻ Data for LTC comes from AFRS, Month-of-Payment;

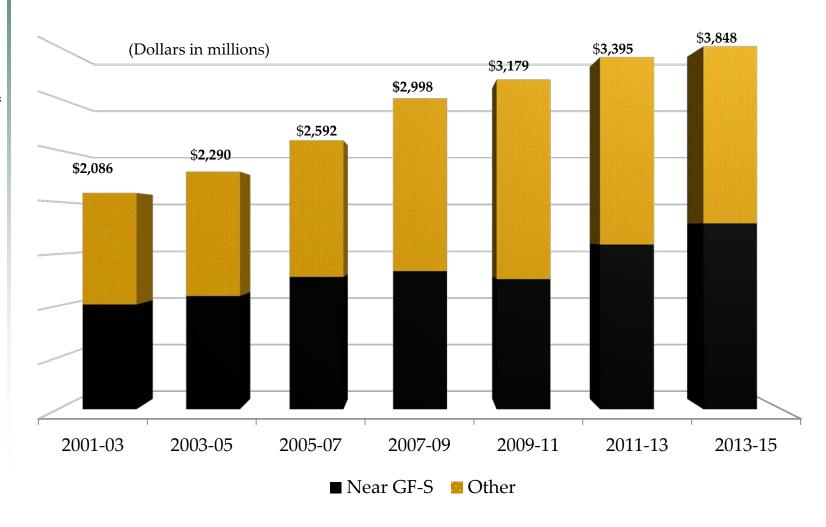
⁻ All other data comes from Research & Data Analysis, DSHS



The LTC budget has consistently grown...

...but, slower growth in recent biennia

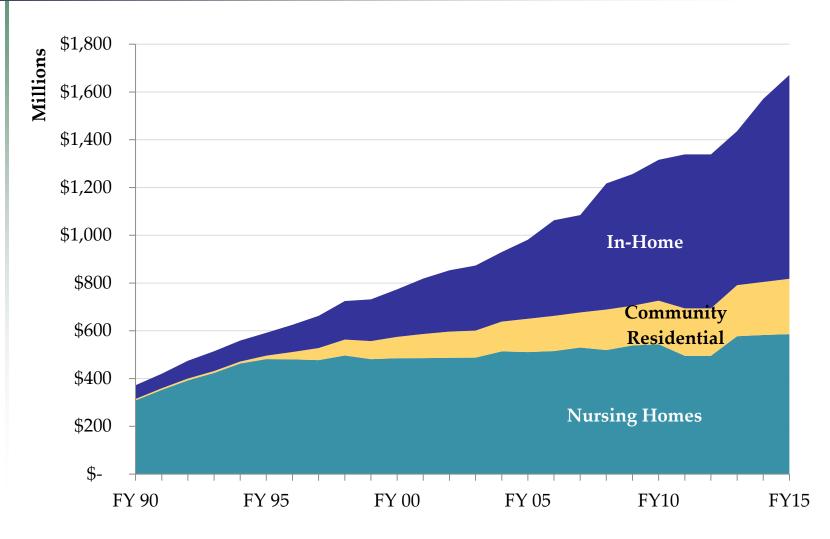
Joint Legislative Executive Committee on Planning for Aging & Disability Issues





Washington has invested in home and community based services

Joint Legislative Executive Committee on Planning for Aging & Disability Issues



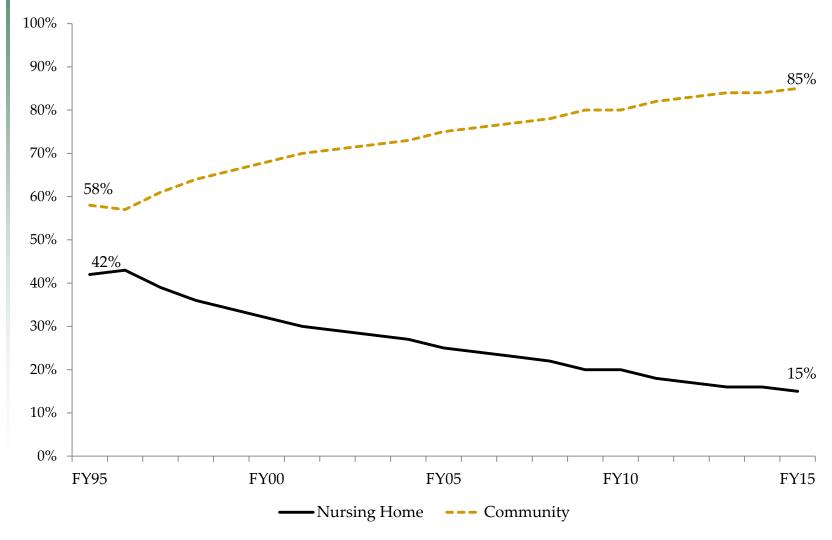
September 25, 2013 Page 6 of 12



The LTC caseload has consistently shifted...

....toward community services

Joint Legislative Executive Committee on Planning for Aging & Disability Issues

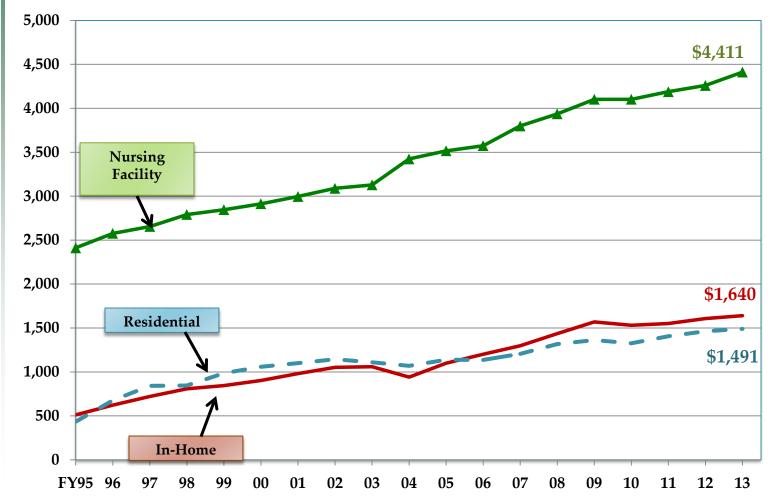


September 25, 2013 Page 7 of 12



The average monthly cost per client by service setting

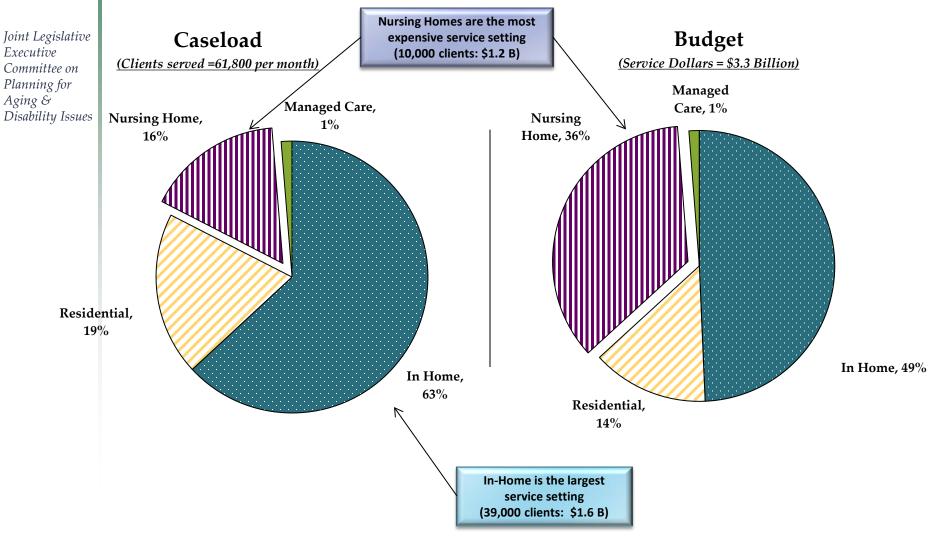
Joint Legislative Executive Committee on Planning for Aging & Disability Issues



September 25, 2013 Page 9 of 12



Caseloads compared to expenditures

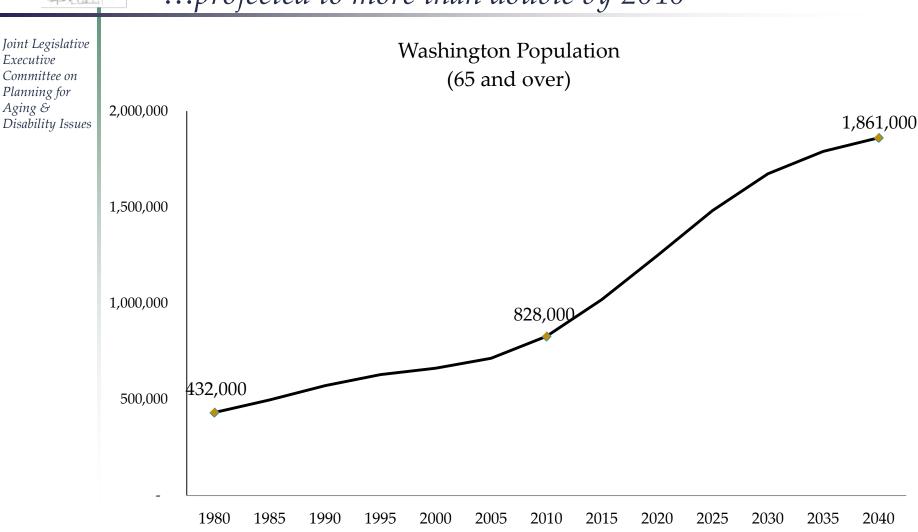


September 25, 2013 Page 8 of 12



The population over 65 has doubled since 1980

...projected to more than double by 2040*

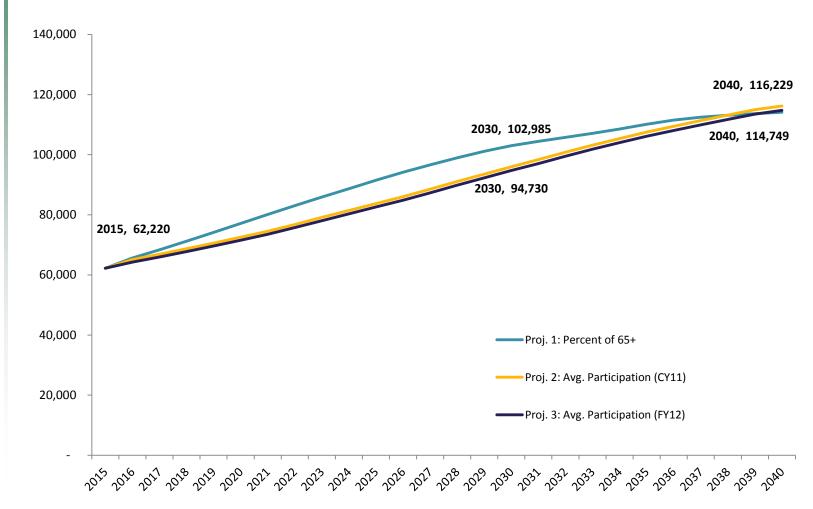


*Office of Financial Management November 2012 Population Forecast



Is the demand for LTC services likely to increase? ...projecting the LTC caseload through 2040*

Joint Legislative Executive Committee on Planning for Aging & Disability Issues

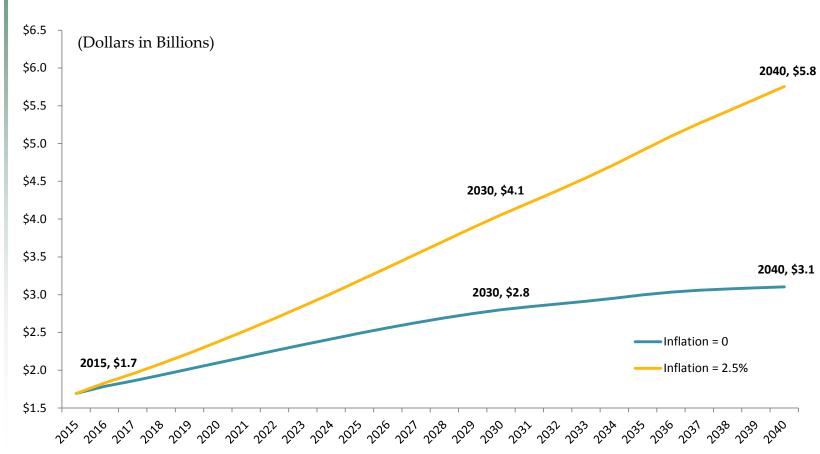


*this projection is for illustration purposed only; this is not an official forecast from the Caseload Forecast Council.



Is the budget for LTC services likely to increase? ...projecting the cost of LTC services through 2040*

Joint Legislative Executive Committee on Planning for Aging & Disability Issues



*this projection is for illustration purposed only; this is not an official forecast from the Department of Social & Health Services.